RoHS Compliant Pb - Lead Free

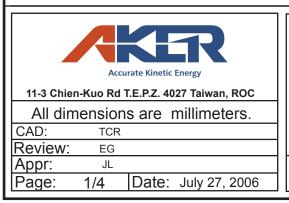
Ltr	Revisions	Date	Appr

Electrical Specifications:

Frequency Range		3.200 to 70.000	MHz	
Mode of Oscillation	Fundamental	3.200 to 32.768	MHZ	
mode of Oscillation	Third Overtone	24.576 to 70.000		
	Standard	±30		
		±25		
Frequency Tolerance at 25°C	0	±20	PPM Max	
	Optional	±15	1	
		±10		
	Standard	±50		
		±30		
Frequency Stability over		±25	PPM Max	
Temperature Range	Optional	±20		
		±15		
		±10		
One water a Terrane water a Bonne	Standard	-20 to +70	°C	
Operating Temperature Range	Extended	-40 to +85		
Storage Temperature Range	-	-55 to +125		
Aging		±5 first year ±3 thereafter	- PPIVI IVIAX/TEA	
Load Capacitance		10 to 32 and Series Resonance	pF	
Shunt Capacitance		7.0	pF Max	
Equivalent Series Resistance (ESR)		See ESR Table	Ohms	
Drive Level		1.0	mW Max	
Insulation Resistance		500 at at 100 Vdc ± 15 Vdc	M Ohm	

Frequency Range vs. ESR Values:

Frequency Range in MHz	ESR Ohms Max	Mode of Operation
3.200 to 3.500	300	Fundamental
3.510 to 3.999	200	Fundamental
4.000 to 5.999	120	Fundamental
6.000 to 7.999	80	Fundamental
8.000 to 9.999	60	Fundamental
10.000 to 15.999	50	Fundamental
16.000 to 32.768	40	Fundamental
24.576 to 70.000	80	Fundamental-Third Overtone

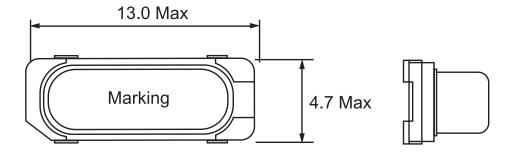


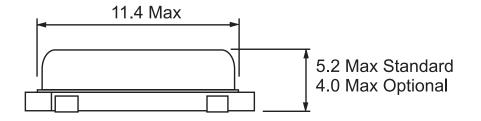
Specification Title:

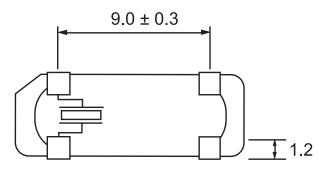
Quartz Crystal Surface Mount HC-49/U-S SMD 4 Pad Package General Product Specification

Part Number: CA4 Series

Mechanical Outline:





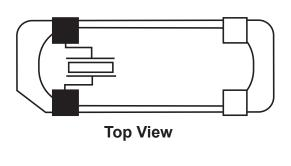


Dimensions are millimeters.

PCB Solder Pad Layout:

2.3 3.5 2.2 9.0 ± 0.3

Pad Connection:



Page: 2/4 Date: July 27, 2006 P/N: **CA4 Series**

Carrier Tape Dimensions: 2.0 4.0 1.5 Dia 、 1.75 Ó 0 11.5 24.0 5.5 Direction of Feed -12.0 Dimensions are millimeters. **Solder Reflow Characteristics:** 260°C 10 seconds max **Temperature** (2 times max) 230°C 150°C 50±20 seconds 120±20 seconds Reflow Area Cooling Pre-heat Area Time (seconds) Page: **CA4 Series** 3/4 Date: July 27, 2006 P/N:

How to build a Part Number:

Series		С	Parameter
Package		A4	HC-49/U-S SMD 4 Pad
		-	
Frequency		3.200 to 70.000	MHz
	•	-	
		10	10 pF
		12	12 pF
		16	16 pF
Load Ca	apacitance	18	18 pF
	 -	20	20 pF
	<u> </u>	32	32 pF
		S	Series
		-	
	Standard	30	±30 PPM
		25	±25 PPM
Frequency Tolerance	Option	20	±20 PPM
	Option	15	± 15 PPM
		10	±10 PPM
	Standard	50	±50 PPM
		30	±30 PPM
Frequency Stability	Option	25	±25 PPM
Frequency Stability		20	±20 PPM
		15	±15 PPM
		10	±10 PPM
		-	
Mode of (Oscillation	See Notes	Fundamental
Wiode of V	Jacillation	3	Third Overtone
		-	
Temperature Range	Standard	See Notes	-20 to +70 °C
remperature italiye	Option	Χ	-40 to +85 °C
		-	
Package Height	Standard	See Notes	5.2 mm Max
- aonago noight	Option	4	4.0 mm Max
		-	
	Packaging -	See Notes	Bulk
'		R	Tape and Reel

Part Number Example:

CA4-24.000-18-3050-R

CA4: HC-49/U-S SMD 4 Pad Package

24.000 MHz Nominal Frequency

18 pF Load Capacitance

3050: ±30 PPM Tolerance and ±50 PPM Stability

Fundamental Mode

-20 to +70°C Temperature Range R: Tape and Reel Packaging

Notes:

- 1- Standard Temperature Range, Standard Height (5.2 mm), and Fundamental Mode do not need to be included in Part Number description.
- 2- Product is shipped in Tape and Reel configuration. Each reel contains 1000 pieces.
- 4- Quantities less than 1000 are shipped bulk. 100 pieces in ESD bags.
- 5- Specification subject to change without notice.

Page: 4/4 Date: July 27, 2006 P/N: CA4 Series	
---	--